

Lavon Economic Development Corporation Meeting Agenda

120 School Rd. Lavon, TX 75166 Ph. (972-843-4220)

Monday Feb.12, 2024, 7:00 PM at <u>Lavon City Hall</u> <u>City Council Chambers</u> 120 School Rd Lavon, Texas

NOTICE OF ATTENDANCE

NOTICE is hereby given that members of the Lavon City Council, Lavon Planning and Zoning Commission, Parks & Recreation and/or Infrastructure Facilities Commission may attend at the Lavon Economic Development Corporation Board Meeting Feb.12, 2024, at 7:00 PM held at the Lavon City Hall.

The meeting agenda and packet are posted online at www.lavonedc.com

- 1. Presiding Officer to call the Economic Development Corporation Board meeting to order and announce that a quorum is present.
- 2. Pledge of Allegiance and Invocation
- 3. Consent Agenda *

Consent items are considered routine or non-controversial and will be voted on in one motion. unless a separate discussion is requested by a board member.

1. Approval of the Jan.8,2024 board meeting minutes.

4. Public Comments

Citizens may provide comments. There is a 3-minute time limit per person. The board's response to items not on the agenda may be to request items be placed on a future agenda or referred to the executive director.

5. Discussion & Action

- A. Discussion and action of the board financials.
- B. Discussion and action of Marketing Plans and Economic Development, prospects and updates.
- C. Discussion and action on any updates to the LEDC Strategic Plan and Annual report.

6. Setting future meetings and agenda

The Economic Development Corporation Board members and staff may request items be placed on a future agenda or request a special meeting be called.



Lavon Economic Development Corporation Meeting Agenda

120 School Rd. Lavon, TX 75166 Ph. (972-843-4220)

7. Presiding Officer to adjourn the Economic Development Corporation Board meeting.

Notes to the Agenda:

- 1. Items marked with an * are consent items considered to be non-controversial and will be voted on in one motion unless a Board member asks for separate discussion.
- 2. The Board reserves the right to recess into executive session under Sections 551.071 551.088 of the Texas Government Code (Texas Open Meetings Act) concerning any of the items listed on this Agenda, whenever it is considered necessary and legally justified under the Open Meetings Act.

This is to certify that the agenda was posted in the notification cabinet at City Hall at 120 School Road, the city's website at www.cityoflavon.org, the Lavon EDC website at www.lavonedc.com and on the city's bulletin board on or before Feb. 9, 2024 by 7:00PM

By: Pam Mundo

POSTED THIS day, Feb 9,2024, before 7PM



Lavon Economic Development Corporation Meeting Minutes

January 8, 2023

1. Kay Wright, President called the Economic Development Corporation Board meeting to order at 7:00 p.m. at City Hall and announced that a quorum was present.

Present: Place One, Kay Wright, President

Place Three, Vicki Sanson, Vice President

Place Five, Joe Serpette, Treasurer

Place Six, Clinton Mclure Place Seven Jordan Williams

Executive Director Present: Pamela Mundo

Absent: Place Two, Manzelle Williams, Secretary

Place Four, Rachel Dumas, Public Information Officer

2. Pledge of Allegiance & Invocation

A. President, Kay Wright led the Pledge of Allegiance and Invocation.

3. Consent Agenda

A. Through a motion of Treasurer Joe Serpette and a second of Vice President Vicki Sanson, meeting minutes of November 13, 2023, were approved unanimously.

4. Public Comments

- **A.** It was also announced that Boyd Farms Open House will be February 3rd at 1:00 p.m. and the Simply Smiles Ribbon Cutting will be on January 20, 2024, at 9:00 a.m.
- **B.** A ribbon cutting for Daisy Neveria is also scheduled for February 6th prior to the Council meeting.

6. Discussion & Action

A. Discussion of Board Financials. Treasurer, Joe Serpette presented November's month-to-month financial report. He noted that revenues remain strong and expenditures are within budget.



Lavon Economic Development Corporation Meeting Minutes

- **B.** Discussion and action on Marketing Plans and Economic Development prospects. Executive Director Pam Mundo reported that the Council continues to work on the site for the Fitness Court and the site will be finalized within the plans for the overall park development with the new properties acquired. The performance agreement is ready for consideration once the site is finalized. Most likely the cost will be less than \$100,000 as part of that agreement. Plans are underway for the International Council of Shopping Center Trade Show starting Jan 31 through Feb 2 at the Dallas Convention Center. The new trade show banners will be completed and at the show. We have several appointments with Realtors and developers scheduled. The Lavon EDC booth is booth 447. Vice President Vicki Sanson and Pam Mundo will be at the booth. Broker Gerald Borter is also planning on attending. Discussion was held on the advertisement for the In and Around Magazine and the Board recommended that to promote the local businesses a QR code be placed in the ad to direct readers to the web site and the business directory.
- C. Discussion and action on any updates to the LEDC Strategic Plan were held. The Board agreed to update the Goal #1 to attract investment to raise the property and sales tax by 18%. Other editorial changes were made and after discussion recommended that the strategies include the goal of attracting a grocery store to Lavon. With the participation of the City Council the LEDC and City would offer to the first grocery store committed to a site the pledge of up to \$1,000,000 in sales tax rebate over 10 years. The Executive Director was asked to present this policy to the City Council to request their participation.
- **D.** Discussion and action on any updates to the Report of 2023 accomplishments were held.
- **E.** Discussion and action of the performance agreement with the City of Lavon for the Fitness Court. The Board of Director through a motion of Clinton Mclure and a second of Vicki Sanson that the agreement the value be placed at "up to" \$100,000 and that the facility timeframe be 30 months. The motion passed unanimously.

7. Setting future meetings and agenda

A. The Economic Development Corporation Board members, after discussion, agreed. that the next meeting would be on February 12, 2024, or as needed, for discussion. with prospects.

7. President Kay Wright adjourned the Economic Development Corporation Board meeting at 8:35 p.m.


| Duly passed and approved on this day | , 2024. |
|--------------------------------------|------------------------------|
| | |
| Kay Wright, Board President | Manzelle Williams, Secretary |

| 1 | GENERAL FUND | Oct 2023 Actual | Nov 2023 Actual | Dec 2023 Actual | Jan 2024 Actual | Feb 2024 Outlook | Mar 2024 Outlook | April 2024 Outlook | May 2024 Outlook | June 2024 Outlook | July 2024 Outlook | Aug 2024 Outtlook | Sept 2024 Outlookl | FY 2023-2024 Yr. to DateTOTAL | Actual + Outlook | Official Budget 2023- 2024 Budget Amendmen | % or Budget | Official Budget 23-24 | Proposed Budget Amendment | Budget Adjustme | nts |
|----------------|--|--------------------------|--------------------------|--|--------------------------------|--------------------------|-----------------------|-----------------------|-----------------------|------------------------|-----------------------|-----------------------|-----------------------|--|--|---|----------------|--------------------------|------------------------------|-----------------|--|
| | Revenue Bank Balance Forward | \$ 59,007.63 | \$ 104,513.97 | \$ 134,247.24 | \$ 154,337.06 | \$ 179,967.60 | | | | | | | | | | \$ 100,000 | | 100,000 | 40,992.37 | 59,007.63 | \vdash |
| 2-5 | Misc | 0.00 | 0.00 | 0.00 | 0.00 | 0.00 | 0.00 | 0.00 | 0.00 | 0.00 | | \$ - | 0.00 | 0.00 | | | 5201 | | | | |
| 2-2 | Sales & Use Tax Government Capital Note | \$ 61,520.72 | \$ 35,392.47 | \$31,960.14 | \$ 38,104.19 | \$ 37,699.95 | 27,083.33 | \$ 27,083.33 | \$ 27,083.33 | \$27,083.33 | \$ 27,083.33 | \$ 27,083.33 | \$27,083.33 | \$ 204,677.47 | | 325,000 | 63% | 325,000 | 40,992.37 | 365,992 | \vdash |
| | Total General Fund | 120,528.35 344.317.01 | 139,906.44 345.825.60 | 166,207.38 \$ 347.393.40 | \$ 192,441.25 \$ 348.962.85 | 217,667.55 | 27,083.33 | 27,083.33 | 27,083.33 | 27,083.33 | 27,083.33 | 27,083.33 | 27,083.33 | 192,441.25 348.962.85 | | 425,000 | | 425,000 350,000 | | | |
| \Box | LOGIC FUND | 344,317.01 167,283.97 | 345,825.60 168,048.41 | \$ 347,393.40 \$ 168,839.28 | \$ 348,962.85 | | | | | | | | | 348,962.85 169,629.31 | | | | 116,000 | | | |
| Ш | Total Revenues | 632,129.33 | 653,780.45 | 682,440.06 | \$ 711,033.41 | 217,667.55 | 27,083.33 | 27,083.33 | 27,083.33 | 27,083.33 | 27,083.33 | 27,083.33 | 27,083.33 | 711,033.41 | | | 80% | 891,000 | | | |
| | Expense | | | | | | | | | | | | | | | | | | | | |
| 0.0 | Main St Debt Reserve Fund | | | | | | | | | | | | | | | \$ 23,080 | | 23,080 | | | |
| 8-1a | Main St. Debt Quarterly Pymt | 3 - | \$ - | \$ 6,119.76 | \$ - | \$ - | \$ 6,119.76 | \$ - | s - | \$ 6,119.76 | \$ - | \$ - | \$ 6,119.76 | \$ 6,119.76 | \$ 24,479.04 | \$ 24,479 | 25% | 24,479 | | | |
| \mathbf{H} | Total Debt Service Paid | | | \$ 6,119.76 | | | \$ 6,119.76 | | | \$ 6,119.76 | | | \$ 6,119.76 | \$ 6,119.76 | \$ 24,479.04 | \$ 47,559 | 13% | 47,559 | | | |
| | perations | | | | | | | | | | | | | | | | | - | | | |
| | General Operations Email, Software/Archiving | 155.64 | 171.89 | 0.00 | 379.16 | 567.25 | 567.25 | 567.25 | 567.25 | 567.25 | 567.25 | \$ 567.25 | \$ 567.25 | 706.69 | 5.245 | 6.000 | 12% | 6.000 | | | |
| 3-1a | Misc-Dues, Ads, Cell Svc | 0.00 | 150.00 | 150.00 | 1,280.96 | 285.00 | 285.00 | 285.00 | 285.00 | 285.00 | 285.00 | 285.00 | 285.00 | 1,580.96 | 3,861 | 3,000 | 53% | 3,000 | | | |
| 3-1c-2 3-1d | Office Supplies | 80.82 402.75 | 0.00 | 0.00 | 0.00 240.48 | 171.92 159.73 | 171.91 159.73 | 171.92 159.73 | 171.92 159.73 | 171.92 159.73 | 171.92 159.73 | 171.92 159.70 | 171.91 159.70 | 80.82 643.23 | 1,456 1,921 | | 4% 32% | | | | - |
| | Meeting Expenses Training | 0.00 | 0.00 | 400.00 | 0.00 | 200.00 | 200.00 | 200.00 | 200.00 | 200.00 | 200.00 | 200.00 | 200.00 | 400 | 2,000 | 2,000 | 20% | 2,000 | | | |
| 3-g | Document Printing Office Support Services | 148.68 | 27.40 0.00 | 25.44 0.00 | 304.40 | 282.39 250.00 | 282.39 250.00 | 282.39 250.00 | 282.39 250.00 | 282.39 250.00 | 282.39 250.00 | 282.39 250.00 | 282.39 250.00 | 505.92 | 2,765 2.000 | | 17% | | | | |
| 3-11 3-1h | Office Rent | 6,000.00 | 0.00 | 0.00 | 0.00 | 0.00 | 0.00 | 0.00 | 0.00 | 0.00 | 0.00 | 0.00 | 0.00 | 6,000.00 | 6,000 | 6,000 | 100% | 6,000 | | | |
| | Website updates Total General Operations | 0.00 6.787.89 | 0.00 349.29 | 0.00 575.44 | 0.00 2.205.00 | 600.00 2.516.29 | 600.00 2.516.28 | 600.00 2.516.29 | 600.00 2.516.29 | 600.00 2.516.29 | 600.00 2.516.29 | 600.00 2.516.26 | 600.00 2.516.25 | 9.917.62 | 4,800 30.048 | | 0% 31% | | | | \vdash |
| | | 0,787.89 | 349.29 | 5/5.44 | 2,205.00 | 2,516.29 | 2,516.28 | 2,516.29 | 2,516.29 | 2,516.29 | 2,516.29 | 2,516.26 | ∠,516.25 | 9,917.62 | 30,048 | 32,300 | 51% | 32,300 | | | |
| 4-1 | Consulting Other | 0.00 | 0.00 | 0.00 | 0.00 | 800.00 | 800.00 | 800.00 | 800.00 | 800.00 | 800.00 | 800.00 | 800.00 | 0.00 | 0 | 8.000 | 0% | 8,000 | | | $\vdash \exists$ |
| 4-2 | Website & tech consulting | 1,980.00 | 0.00 | 0.00 | 0.00 | 402.00 | 402.00 | 402.00 | 402.00 | 402.00 | 402.00 | 402.00 | 402.00 | 1,980.00 | 5,196 | 6,000 | 33% | 6,000 | | | |
| 4-2a | IT Services City Attorney | 147.91 | 147.91 | 0.00 | 295.82 1.325.50 | 320.42 1.000.00 | 320.42 1.000.00 | 320.42 1.000.00 | 320.42 1.000.00 | 320.42 1.000.00 | 320.42 1.000.00 | 320.42 1.000.00 | 320.42 1.000.00 | 591.64 1.325.50 | 3,155 9.326 | 3,500 10,000 | 17% 13% | | | | ├ ── |
| 4-4 | Economic Dev Consulting | 4,080.00 | 4,212.00 | 4,225.12 | 4,225.20 | 4,225.20 | 4,225.20 | 4,225.20 | 4,225.20 | 4,225.20 | 4,225.20 | 4,225.20 | 4,225.20 | 16,742.32 | | 50,544 | 33% | 50,544 | | | |
| \blacksquare | Total Consulting | 6,207.91 | 4,359.91 | 4,225.12 | 5,846.52 | 6,747.62 | 6,747.62 | 6,747.62 | 6,747.62 | 6,747.62 | 6,747.62 | 6,747.62 | 6,747.62 | 20,639.46 | 68,220 | 78,044 | 26% | 78,044 | | | - |
| | Equipment | | | | | | | | | | | | | | | | | _ | | | |
| | Computers Other Computer Equipment | 0.00 | 0.00 | 0.00 | 0.00 | 650.00 100.00 | 650.00 100.00 | 650.00 100.00 | 650.00 100.00 | 650.00 100.00 | 650.00 100.00 | 650.00 100.00 | 650.00 100.00 | 0.00 | 6,500 1,000 | | 0% 0% | | | | $\vdash \vdash \vdash$ |
| | Total Equipment | 0.00 | 0.00 | 0.00 | 0.00 | 750.00 | 750.00 | 750.00 | 750.00 | 750.00 | 750.00 | 750.00 | 750.00 | 0.00 | 7,500 | 7,500 | 0% | 7,500 | | | |
| | Total Operations 2023-2024 | 12.995.80 | 4,709.20 | 4.800.56 | 8.051.52 | 10.013.91 | 10.013.90 | 10.013.91 | 10.013.91 | 10.013.91 | 10.013.91 | 10,013.88 | 10,013.87 | 30.557.08 | 105,768 | 117.844 | 26% | 117.844 | | | |
| | | 12,000.00 | 4,700.20 | 4,000.00 | 0,001.02 | 10,010.01 | 10,010.00 | 10,010.01 | 10,010.01 | 10,010.01 | 10,010.01 | 10,010.00 | 10,010.07 | 50,507.00 | 105,700 | 117,044 | 2070 | 117,044 | | | |
| \mathbb{H} | Promotional General,brochures,Printing,Trade | | | | | | | | | | | | | | | | | _ | | | ₩ |
| 6-1 | shows Promo Carryover 2012-22 | 318.58 0.00 | 950.00 0.00 | 950.00 0.00 | 3,888.04 | 1,873.14 850.00 | 1,873.14 850.00 | 1,873.14 850.00 | 1,873.14 850.00 | 1,873.14 850.00 | 1,873.14 850.00 | 1,873.14 850.00 | 1,873.16 850.00 | 6,106.62 | 21,092 | 20,000.00 12,000.00 | 31% 0% | | 8.500 | | |
| 6-3 | Aerial Map & Brochures | 0.00 | 0.00 | 0.00 | 0.00 | 1,000.00 | 1,000.00 | 1,000.00 | 1,000.00 | 1,000.00 | 1,000.00 | 1,000.00 | 1,000.00 | 0.00 | 8,000 | 10,000.00 | 0% | 10,000 | 10,100 | | |
| | Advertising Video Development | 2,700.00 | 0.00 | 0.00 | 534.09 | 730.00 | 730.00 2,000.00 | 730.00 2.000.00 | 730.00 | 730.00 | 730.00 2.000.00 | 730.00 | 730.00 2.000.00 | 3,234.09 | 9,074 16,000 | | 32% 0% | | 12,500 | | |
| | Total Promotional | 3,018.58 | 950.00 | 950.00 | 4,422.13 | 6,453.14 | 6,453.14 | 6,453.14 | 6,453.14 | 6,453.14 | 6,453.14 | 6,453.14 | 6,453.16 | 9,340.71 | 60,966 | 72,000.00 | 13% | | | | |
| \mathbb{H} | | | | | + | + | | + | | | | | | + | - | | 1 | - | | | - |
| | Capital Projects | | | | | | | | | | | | | | | | | | | | |
| 7-3 | Incentives Additional Infrastructure | 0.00 | 0.00 | 0.00 | 0.00 | 21,359.70 | 21,359.70 | 21,359.70 | 21,359.70 | 21,359.70 | 21,359.70 | 21,359.70 | 21,359.70 | 0 | 170,877.60 | | 0% | | | | - |
| 7-4 | Projects Community Development | 0.00 | 0.00 | 0.00 | 0.00 | 24,000.00 | 24,000.00 | 24,000.00 | 24,000.00 | 24,000.00 | 24,000.00 | 24,000.00 | 24,000.00 | 0 | 192,000.00 | 240,000.00 | 0% | 240,000 | 140,000 | | <u> </u> |
| 7-6 | Project Main Street | 0.00 | 0.00 | 0.00 | 0.00 | 15,000.00 | 15,000.00 | 15,000.00 | 15,000.00 | 15,000.00 | 15,000.00 | 15,000.00 | 15,000.00 | 0 | 150,000.00 | 150,000.00 | 0% | | 130,000 | | |
| 7-7 | Transfer to Reserves Total Capital Projects | 0.00 | 0.00 | 0.00 | 0.00 | 105,000.00 165,359.70 | 5,000.00 65,359.70 | 5,000.00 65,359.70 | 5,000.00 65,359.70 | 5,000.00 65,359.70 | 5,000.00 65,359.70 | 5,000.00 65,359.70 | 5,000.00 65,359.70 | 0 | 140,000.00 652,877.60 | 50,000.00 653,597.00 653,597.00 | 0% | 50,000 653,597 | 653,597 | | - |
| | Total Expenses | 16,014.38 | 5,659.20 | 11,870.32 | 12,473.65 | 181,826.75 | 87,946.50 | 81,826.75 | 81,826.75 | 87,946.51 | 81,826.75 | 81,826.72 | 87,946.49 | 46,018 | 819,611.73 | 891,000.00 891,000.00 | 5% | 891,000 | 891,000 | | |
| H | General Acct. Balance | 104.513.97 | 134.247.24 | 154.337.06 | 179.967.60 | | | | | | | | | + | | | 1 | | | | |
| 2 | PayPal Fund | | .04,247.24 | 104,007.00 | ,307.00 | | | | | | - | | | | <u> </u> | | 1 | | | | \vdash |
| | | | | | | | | | | | | | | | | | | | | | |
| 3 | TEXSTAR FUND Balance | 1 | | | + - | | | | | | | | | | 1 | | 1 | | | | |
| | Beginning Balance | \$ 342,767.60 | 344,317.01 | 345,825.60 | | 233,375.71 | 234,179.89 | | 236,029.04 | | | 339,749.41 | | | | | | | | | |
| Н | Interest Deposit | \$ 1,549.41 | 1,508.59 | 1,567.80 | 1,569.45 | 804.18 | 916.22 | 932.93 | 1,011.75 | 1,239.45 100.000.00 | 1,469.17 | 1,528.60 | 1,489.59 | H | 1 | | | | | | - |
| | Withdrawals | | | | | | | | | , | | | | | | | | | | | |
| 4 | Ending Balance LOGIC FUND Balance | \$ 344,317.01 | 345,825.60 | 347,393.40 | 348,962.85 | | | | | | | | | | - | | | | | | - |
| | Beginning Balance | | 167,283.97 | 168,048.41 | 168,839.28 | 112,448.23 | 112,857.01 | 113,318.66 | 113,783.94 | 114,285.16 | 114,778.82 | 115,295.20 | 115,831.05 | | | | | | | | |
| \mathbb{H} | interest Deposit | \$ 783.76 | 764.44 | 790.87 | 790.03 | 408.78 | 461.65 | 465.28 | 501.22 | 493.66 | 516.38 | 535.85 | 669.16 50,000.00 | | | | | | | | - |
| | Withdrawals | | | | | | | | | | | | 22,000.00 | | | | | | | | |
| H | Ending Balance | \$ 167,283.97 | 168,048.41 | 168,839.28 | 169,629.31 | | | | | | | | | | - | | | | | | - |
| | Total LEDC Funds | \$ 616,114.95 | 648,121.25 | 670,569.74 | 698,559.76 | | | | | | | | | | | | | | | | |



STRATEGIC PLAN 2024

Mission "We Cultivate Investment and Growth"



Strategic Goals

- ▶ 1. Attract Commercial Development, expanding the Lavon Property Tax and Sales Tax Base by 18%.
- 2. Support the existing Lavon Economic Base and Entrepreneurs.
- 3. Develop the Brand "Lavon" through Social Media and Marketing Events.
- 4. Continue Quality Management Tools for the Lavon Economic Development Corporation.

Goal 1 — Attract Commercial Development, Expanding the Lavon Property and Sales Tax Base by 18%

- Attract a Grocery Store for Lavon Offer, in cooperation with City Council, an incentive to the first committed grocer this year.
- Attract development partners for build-to-suite and speculative buildings within the commercial areas of the City.
- Utilize effective incentives to attract investments in quality retail desired by the community including restaurants and medical services.
- Work cooperatively with Elevon to create job creating investments at the Lavon Business Park.

Goal 2 - Support the Existing Lavon Economic Base and our Entrepreneurs

- Attract leasing opportunities for the 619 Main Street building.
- Continue LEDC development actions to demonstrate the "walkable" Main Street concept along Business Route 78.
- Continue and promote the use of the LEDC building improvement loan/grant for small business.
- Encourage small business, brick and mortar, options for developing shopping close to home.
- Effectively support actions which encourage shopping Lavon business.
- Work with the Community ISD to encourage area businesses to mentor and employ graduates of the CTE programs.

Goal 3 – Develop the Brand "Lavon" through social media and marketing events.

- Continue to actively maintain the Lavon EDC Web Page, Facebook Page, Linkedin and other social media.
- Continue to develop opportunities to market Lavon through the use of video including Film Friendly Texas.
- Expand the marketing through other digital tools including advertising through Facebook and Google.
- Actively market area retail and commercial properties through the LEDC web site.
- Attend a minimum of two regional marketing events, annually, to update the real estate industry of Lavon's investment opportunities.

Goal 4 – Continue Quality Management Tools for the Lavon Economic Development Corporation

- Encourage attendance at training opportunities for Board Directors and the Executive Director to achieve excellence.
- Actively promote the Lavon incentive tools to attract investment.
- Continue the use of a professional and IEDC certified economic developer as the Lavon Board's Executive Director.
- Continue the Board policy to meet monthly or more as necessary.
- Annually review policies of the Board.
- Seek out opportunities for recognition of the LEDC success and achievements including the TEDC Economic Excellence Award and the International Economic Development Council Awards.

2023 Year in Review Annual Report





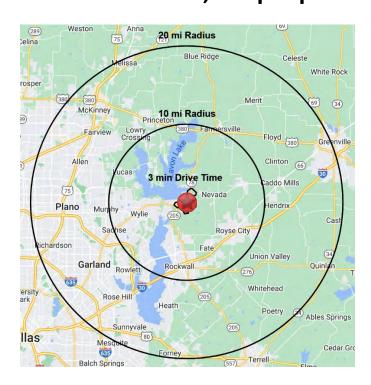


Growth in Population 71% in 3 years

January 2023 City Population at 7,198

January 2020 City Population at 4,210

2023 Estimate of Population in Market Area 10 minutes drive-19,151 people 20 minute-145,630 people





26% Growth in Building Permits

In 2023 - 595 Lavon Building Permits Issued In 2022- 472 Lavon Building Permits Issued



Single Family residential lots with homes under construction-2,003 lots

Single Family residential lots in development stages-8,128 lots

Zoned Multi-Family units – 328 units

Zoned Commercial Acreage – 424 acres



28% Growth in Sales Tax Revenues

Lavon Total Revenues from Sales Tax

2023 - \$1,410,225

2022 - \$1,103,138



38% Growth in Property Tax Value

Lavon Taxable Property Values

2023- \$982,394,776 (Before tax freeze)

2022- \$710,979,122

12% Average Single Family Residential Value

2023 - \$400,481

2022 - \$358,226

Lavon EDC Strategic Plan Progress Review

Goal No. 1 - incease the property and sales tax base by 8%.

Lavon Property Tax Value Grew by 38%!

Lavon Sales Tax Revenues Grew by 28%

✓ LEDC Invested in a 619 Main Street Development

619 Main Street Live/Work Office/Retail



For Lease or Sale - info@LavonEDC.com
Finish out allowance available. First floor: ~3,000 sq ft.
Second floor: four units - 615 to 702 with elevator

With the purpose of stimulating "Main Street" development the Lavon Economic Development Corporation completed permiting requirements and is perpared to sell or develop this site with a value of around \$2,700,000.

Goal No. 2- <u>Support the Local Economic Base and Entrepreneurs</u>

Participated in Opening of Local Retail Stores!



Advertised three times in the In and Around Magazine for the Lavon Market area



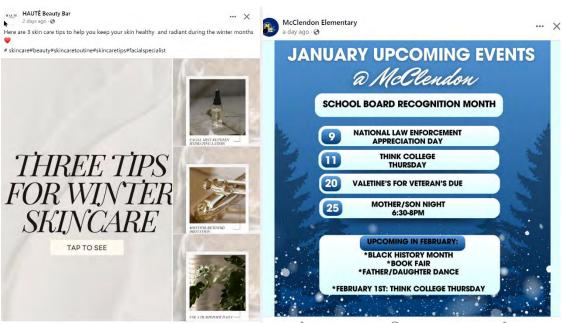
Published business directory in City Newsletter



Goal No. 3 Develop the "Brand" Lavon on social media and development marketing events.

Opportunity for local business to post on the LEDC Facebook page





<u>January</u>

ICSC (International Council or Shopping Centers





February

RED News Industrial Summit -LEDC Sponsored



October RED New Collin County Summit -LEDC Sponsored





August Back to School Bash



And Fall Festival



Retail Marketing and Infrastructure Conference

Lavon EDC web site & video





Goal No 4- <u>Continue Quality Management Tools for the</u> Lavon Economic Development Corporation



Lavon EDC - One of only 55 Texas cities to receive an Economic Excellence Award, in 2023, for work completed in 2022. This is the 6th TEDC Economic Excellence Award Lavon EDC has achieved.

Insert Photo of the Board of Directors

Lavon Economic Development Corporation meet regularly, 2nd Monday of each month.



Your ideas and your investment in Lavon is welcomed!